
Ship Modelers Handy Hints Index To find individual articles, search the Research Room for the name, below, of the chapter you want. Each article contains "SMHH" and the section and page number in its title.



So, the title of the first article is "SMHH Al Anchor Carving", and it is found in the Research Room's "A" section. You can find this article by searching on "Anchor" or "Carving".


### **INDEX**

#### SECTION A

.

Anchor Carving	1
Anchor Styles	5 &6
SECTION B	
Barrel Making	1 & 2
Belaying Lines	3,4, & 5
Blocks	10
Bowsprit Net	15
Brass Ring Fabrication	20
Brass Ring	25
Brazing	30 & 31
Building Board	35
Boat Building	36
SECTION C	
Cannons	1
Caprail Sharpener	5 & 6
Case Fabrication	10
Clamps	15 & 16
Cleats	20
Crowsfeet	25
SECTION D	
Deadeye Construction	1
Deadeye Seize	5
Deadeye Spacers	10





.

## SECTION D (CONT)


.

.

Deadeye Straps and Chains Deck Location Marking Tool	15 20
SECTION E	
Eye Bolt Construction	1
SECTION F	
Fife Rails	1
Finishes, Oils	5
Flags	10
Foreign Parts	15
Framing	20
Frame Jig Press	25
SECTION G	
Gun Ports	1
SECTION H	
Hand Tools, Purchased	1
Hatch Covers, Square Holes	5
Hatch Covers, Sliding	10
Haulers	15
Hinges, Gun Ports	20
SECTION J	
Jig, Deadeye	1
Jig, Gunport	5







## SECTION J (CONT)

.

Jigs, Hand Rail Stanchions	. 10
SECTION K	
Keel Base and Aligner	1
Knots	5
Knots and Ratlines	10
Knots and Stoppers	15

## SECTION L


Ladders, Jig

### SECTION M

Mast Hoops		1&2
Measurement Chart, Screw	ws	5
Measurement Comparison		6
Measurement Conversion		7
	Feet / Inches	8
	Inches / Feet	9
	Decimal Equivalents	10
	Jewelers Blades	11
	Metric	12
	Model Proportions	13
	Rigging Material	14
	Rigging	15
	Saw Blades	16
	Scale Conversions	
Molding Scraper		25

1





### SECTION N

.

## Nibbing Cutter


#### **SECTION P**

Pantograph	1
Pantograph Alignment	5
Pantograph, Drill Cutter	10
Pantograph, 3D Carving	15 & 16
Photography, Ship Plans	20 & 21
Pin Rails	25
Pintles and Gudgeons	30
Planking	<b>35 &amp; 36</b>
Planking, Hull	40
Plank Measurements	45
Planking, Orlop Decks	50
Planking, Rib Construction	<b>55 &amp; 56</b>
Planking, Screw Clamps	60
Planking, Tapering Jig	65 & 66
Planking Tips	70
Planer Jig	75
Pounce Wheel	80

SECTION Q (Quick Tools)

Aluminum Square	1
Belaying Pins	5
Burr Tip	10
Center Locator	15
Hand Vise	20
Hand Sharpener	25
Hard Wood Square	30





## SECTION Q (Quick Tools- Cont.)


Holding Clamp	35
Make Shift C Clamp	40
Marking Decks	45
Micro Chisel	50
Moldng Scraper	55
Plank Bender	· 60
Sander	65
Sander Holder	70
Sanding Sticks	75
Saws	80
Saw FenceLock	85
Mahl Stick	36
ScupperMarker	90 & 91
Shaper	95
Small Vise	100
Squares, Wood & Aluminum	105
Table Vise	110
Tracing Board	115
Water Line Marker	120

## SECTION R

 $\bigcirc$ 

Revolving Cradle Assy	5
Revolving Hull Building Tool	6
Revolving Cradle Plan	10
Reef Point	15
Reef Rigger	20
Rigging Ratllines	25
Rigging, Waxing	30
Rope Making Machine	35





# SECTION R (CONT)

Rope Making Machine Assembly	40
Rope Splicing	45
Router Mount	50
Rudder Hugger	55


## SECTION S

.

(

Sail Making5 & 8Sail Making Linen10Sail,Reef Point Installation15Sanding Table20Sanding Router25Saw Blade Sharpening30Sharpening Method35Sharpening Wand40Sharpening Wheel45Shrouds50Sliding Fence Assembly55Ship Case Assembly60Ship Light Installation65Ship Wheel70Spacers80Square Hole Punch85Stanchion Application90Stanchion Construction100Stanchion Constructio105Stays110Steering115Stern Galleries120	Sail Construction	1
Sail, Reef Point Installation15Sanding Table20Sanding Router25Saw Blade Sharpening30Sharpening Method35Sharpening Wand40Sharpening Wheel45Shrouds50Sliding Fence Assembly55Ship Case Assembly60Ship Light Installation65Ship Wheel70Spacers80Square Hole Punch85Stanchion Application90Stanchion Construction100Stanchion Construction105Stays110Steering115	Sail Making	5&8
Sanding Table20Sanding Router25Saw Blade Sharpening30Sharpening Method35Sharpening Wand40Sharpening Wheel45Shrouds50Sliding Fence Assembly55Ship Case Assembly60Ship Light Installation65Ship Wheel70Spacers80Square Hole Punch85Stanchion Application90Stanchion Construction100Stanchion Constructio105Stays110Steering115	Sail Making Linen	10
Sanding Router25Saw Blade Sharpening30Sharpening Method35Sharpening Wand40Sharpening Wheel45Shrouds50Sliding Fence Assembly55Ship Case Assembly60Ship Light Installation65Ship Wheel70Spacers80Square Hole Punch85Stanchion Application90Stanchion, Bulwark95Stanchion Construction100Stays110Steering115	Sail, Reef Point Installation	15
Saw Blade Sharpening30Sharpening Method35Sharpening Wand40Sharpening Wheel45Shrouds50Sliding Fence Assembly55Ship Case Assembly60Ship Light Installation65Ship Wheel70Spacers80Square Hole Punch85Stanchion Application90Stanchion, Bulwark95Stanchion Construction100Stanchion Constructio105Stays110Steering115	Sanding Table	20
Sharpening Method35Sharpening Wand40Sharpening Wheel45Shrouds50Sliding Fence Assembly55Ship Case Assembly60Ship Light Installation65Ship Wheel70Spacers80Square Hole Punch85Stanchion Application90Stanchion, Bulwark95Stanchion Constructio100Stanchion Constructio105Stays110Steering115	Sanding Router	25
Sharpening Wand40Sharpening Wheel45Shrouds50Sliding Fence Assembly55Ship Case Assembly60Ship Light Installation65Ship Wheel70Spacers80Square Hole Punch85Stanchion Application90Stanchion, Bulwark95Stanchion Construction100Stanchion Constructio105Stays110Steering115	Saw Blade Sharpening	30
Sharpening Wheel45Shrouds50Sliding Fence Assembly55Ship Case Assembly60Ship Light Installation65Ship Wheel70Spacers80Square Hole Punch85Stanchion Application90Stanchion, Bulwark95Stanchion Construction100Stanchion Constructio105Stays110Steering115	Sharpening Method	35
Shrouds50Sliding Fence Assembly55Ship Case Assembly60Ship Light Installation65Ship Wheel70Spacers80Square Hole Punch85Stanchion Application90Stanchion, Bulwark95Stanchion Construction100Stanchion Constructio105Stays110Steering115	Sharpening Wand	40
Sliding Fence Assembly55Ship Case Assembly60Ship Light Installation65Ship Wheel70Spacers80Square Hole Punch85Stanchion Application90Stanchion, Bulwark95Stanchion Construction100Stanchion Constructio105Stays110Steering115	Sharpening Wheel	45
Ship Case Assembly60Ship Light Installation65Ship Wheel70Spacers80Square Hole Punch85Stanchion Application90Stanchion, Bulwark95Stanchion Construction100Stanchion Constructio105Stays110Steering115	Shrouds	50
Ship Light Installation65Ship Wheel70Spacers80Square Hole Punch85Stanchion Application90Stanchion, Bulwark95Stanchion Construction100Stanchion Constructio105Stays110Steering115	Sliding Fence Assembly	55
Ship Wheel70Spacers80Square Hole Punch85Stanchion Application90Stanchion, Bulwark95Stanchion Construction100Stanchion Constructio105Stays110Steering115	Ship Case Assembly	60
Spacers80Square Hole Punch85Stanchion Application90Stanchion, Bulwark95Stanchion Construction100Stanchion Constructio105Stays110Steering115	Ship Light Installation	65
Square Hole Punch85Stanchion Application90Stanchion, Bulwark95Stanchion Construction100Stanchion Constructio105Stays110Steering115	Ship Wheel	70
Stanchion Application90Stanchion, Bulwark95Stanchion Construction100Stanchion Constructio105Stays110Steering115	•	80
Stanchion, Bulwark95Stanchion Construction100Stanchion Constructio105Stays110Steering115		85
Stanchion Construction100Stanchion Constructio105Stays110Steering115	Stanchion Application	90
Stanchion Constructio105Stays110Steering115	•	95
Stays110Steering115	Stanchion Construction	100
Steering 115	Stanchion Constructio	105
	•	110
Stern Galleries 120	•	115
	Stern Galleries	120





## SECTION S (CONT)

• .

 $\bigcirc$ 

 $\bigcirc$ 

Stern Windows Strip Wood Saw	125 & 126 135 & 136
SECTION T	
Tackles	1
Timberheads	5
Treenail Construction	10
Treenail Guide	15
Trunnel Marking	20
SECTION W	
Water Cask Construction	1
Water Line Marker	5
Windlass, Hand	10
Windows, Stern	15
Wood Bending Iron	20
Work Bench	25



.